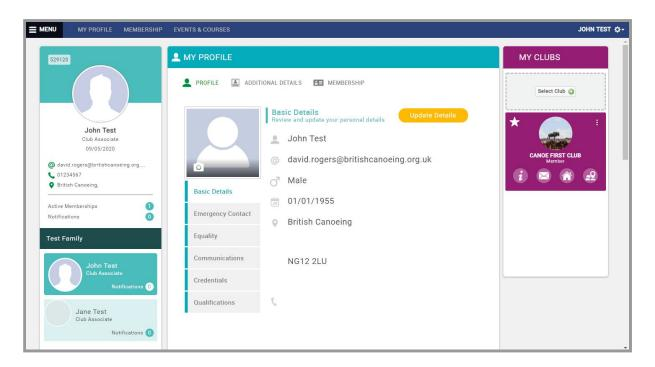
Online Club Affiliation

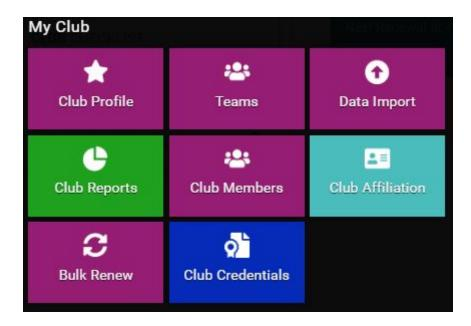
Club Portal Guide



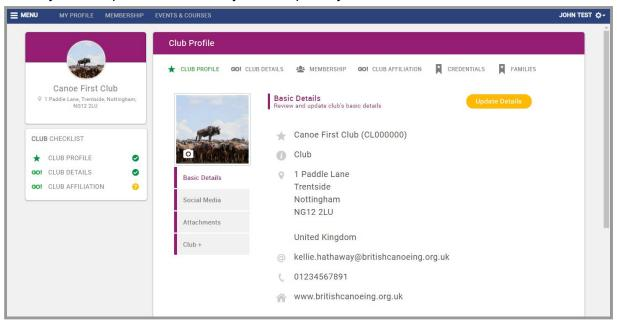
1. Log in to your British Canoeing account



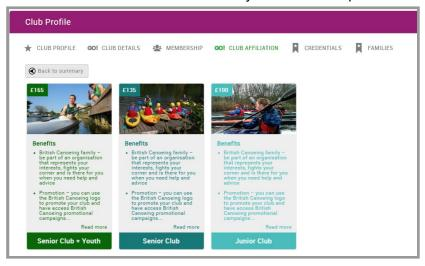
2. Select Menu in the top left corner and select Club Profile in the My Club section



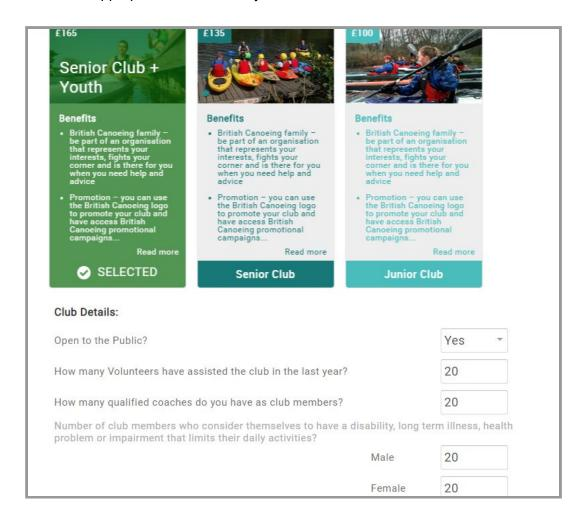
3. This is your club profile. From here you can update your club details.



4. Select the Club Affiliation tab to view your affiliation options



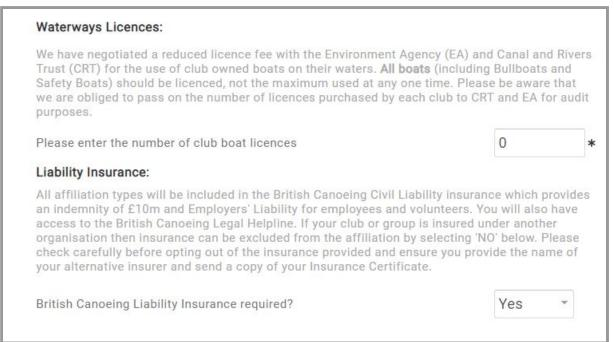
5. Select the appropriate affiliation for your club



6. Scroll down and fill your clubs details in the online form

Open to the Pub	Yes			
How many Volu	20			
now many void	20			
How many quali	20			
		consider themselves to hits their daily activities?	nave a disability, long t	erm illness, hea
			Male	20
			Female	20
		Club Men	nbers	
	British Cano	eing Members	Non - British Ca	noeing Membe
Age	Males	Females	Males	Female
13 and Under	0	0	0	0
14 - 18	0	0	4	3
19 - 25	0	0	3	1
26 - 45	0	0	0	0
46+	0	0	0	4

7. If you require Waterways Licences for your club boats please select the number you require



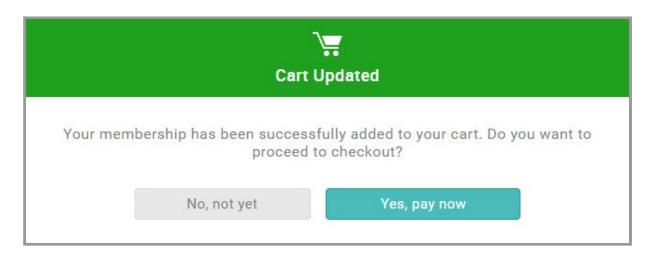
8. Select the key members of your club

Club Officials:			
Chairperson	•	Welfare Officer 1	•
Treasurer	•	Welfare Officer 2	•
Secretary	*		

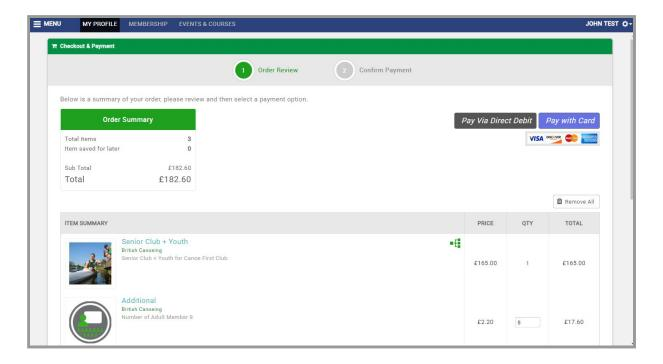
9. Accept the agreement and declaration, then checkout



10. Affiliation is calculated for you and added to your basket



11. Choose how you wish to pay



If you wish to pay by cheque or bank transfer please fill in the online form, checkout, then contact clubs@britishcanoeing.org.uk and we will send you an invoice with BACS details.

Your affiliation is now complete

If you would like any assistance please contact clubs@britishcanoeing.org.uk